STATISTICAL AUDIT

OKLAHOMA HORSE RACING COMMISSION STATISTICAL REPORT OF GAMING OPERATIONS WILL ROGERS DOWNS AND REMINGTON PARK

May 2012





Oklahoma State Auditor & Inspector Gary A. Jones, CPA, CFE OKLAHOMA HORSE RACING COMMISSION
STATISTICAL REPORT OF GAMING OPERATIONS
WILL ROGERS DOWNS AND REMINGTON PARK
MAY 2012

This publication, issued by the Oklahoma State Auditor and Inspector's Office as authorized by 74 O.S. § 212, has not been printed, but is available on the agency's website (www.sai.ok.gov) and in the Oklahoma Department of Libraries Publications Clearinghouse Digital Collection, pursuant to 74 O.S. § 3105.B.

.

Oklahoma State Auditor & Inspector

2300 N. Lincoln Blvd. • State Capitol, Room 100 • Oklahoma City, OK 73105 • Phone: 405.521.3495 • Fax: 405.521.3426

June 12, 2012

TO THE MEMBERS OF THE OKLAHOMA HORSE RACING COMMISSION

Transmitted herewith is the Statistical Report of Gaming Operations for Will Rogers Downs and Remington Park for the month of May 2012. The report is the result of our monitoring and data accumulation in accordance with the State Auditor and Inspector's contract with the Oklahoma Horse Racing Commission.

The goal of the State Auditor and Inspector is to promote accountability and fiscal integrity in state and local government. Maintaining our independence as we provide this service to the taxpayers of Oklahoma is of utmost importance.

We wish to take this opportunity to express our appreciation for the assistance and cooperation extended to our Office during our engagement.

Sincerely,

GARY A. JONES, CPA, CFE

Day af

OKLAHOMA STATE AUDITOR & INSPECTOR

OKLAHOMA HORSE RACING COMMISSION STATISTICAL REPORT OF GAMING OPERATIONS WILL ROGERS DOWNS AND REMINGTON PARK FOR THE MONTH OF MAY 2012

TABLE OF CONTENTS

	PAGE
STATE AUDITOR AND INSPECTOR LETTER	4
STATISTICAL REPORT OF GAMING OPERATIONS	5

2300 N. Lincoln Blvd. • State Capitol, Room 100 • Oklahoma City, OK 73105 • Phone: 405.521.3495 • Fax: 405.521.3426

TO THE MEMBERS OF THE OKLAHOMA HORSE RACING COMMISSION

We compiled the information presented in this report from the statistical data obtained from the gaming vendors and licensees located at Will Rogers Downs and Remington Park for the month of May 2012.

We were not engaged to perform an audit in accordance with generally accepted auditing standards, the objective of which would be the expression of an opinion on specified elements or accounts. Accordingly, we do not express such an opinion. This report relates only to the procedures specified above and does not extend to any financial statements of the racetracks or racinos taken as a whole.

In planning and performing these procedures, we considered the internal control structure of the gaming departments; however, our procedures were substantially less in scope than the procedures we would have applied if we had been engaged to express an opinion on the internal controls. Accordingly, we do not express an opinion on their internal control structure.

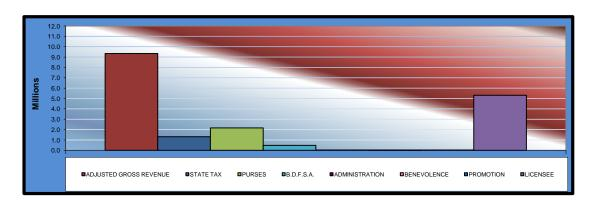
Sincerely,

GARY A. JONES, CPA, CFE
OKLAHOMA STATE AUDITOR & INSPECTOR

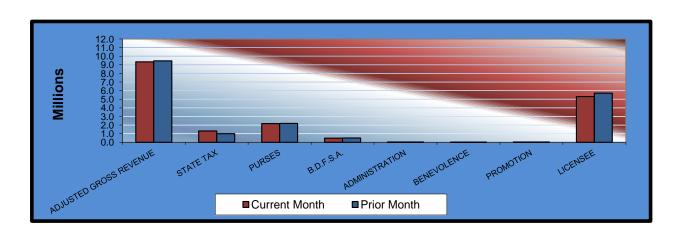
say aft

June 12, 2012

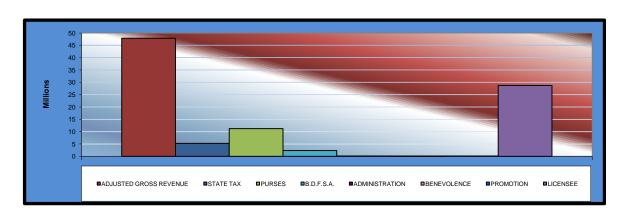
Gaming Days This Month Opening Date	TOTAL 62	WILL ROGERS DOWNS 31 12/09/05	REMINGTON PARK 31 11/21/05
Adjusted Gross Revenue	<u>\$9,335,949.22</u>	<u>\$1,736,025.35</u>	\$7,599,923.87
State Tax			
Higher Education Trust Fund	157,630.93	20,832.30	136,798.63
Education Reform	1,155,960.18	152,770.23	1,003,189.95
Purse Fund			
<u>Purses</u>			
Thoroughbred	1,095,083.67	188,792.76	906,290.91
Quarterhorse	947,465.26	172,843.02	774,622.24
Paint & Appaloosa	120,093.77	19,204.78	100,888.99
Breeding Development Fund			
Special Account			
Thoroughbred	227,983.27	22,785.33	205,197.94
Quarterhorse	243,295.00	17,577.26	225,717.74
Paint & Appaloosa	12,212.93	1,953.03	10,259.90
Administration	40 500 00	0.470.00	44.000.00
Thoroughbred	13,569.92	2,170.03	11,399.89
Quarterhorse	12,212.93	1,953.03	10,259.90
Paint & Appaloosa	1,356.99	217.00	1,139.99
Benevolence Thoroughbred	6,784.96	1,085.02	5,699.94
Quarterhorse	6,106.46	976.51	5,129.95
Paint & Appaloosa	678.50	108.51	569.99
Promotions	070.50	100.51	505.55
Thoroughbred	13,569.92	2,170.03	11,399.89
Quarterhorse	12,212.93	1,953.03	10,259.90
Paint & Appaloosa	1,356.99	217.00	1,139.99
Licensee	\$5,308,374.61	\$1,128,416.48	\$4,179,958.13



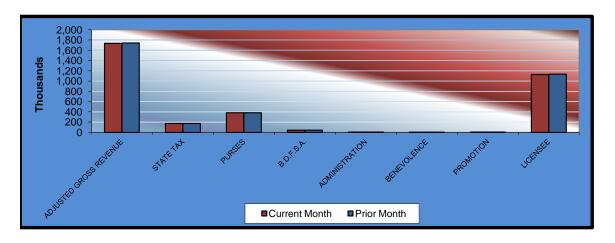
Gaming Days Opening Date	<u>TOTAL</u> 62	PRIOR MONTH 60	% CHANGE 3.33%	PRIOR <u>YEAR</u> 62	% CHANGE 0.00%
Adjusted Gross Revenue	\$9,335,949.22	\$9,459,818.82	-1.31%	\$9,043,574.19	3.23%
State Tax					
Higher Education Trust Fund	157,630.93	120,508.33	30.81%	147,458.02	6.90%
Education Reform	1,155,960.18	883,727.78	30.81%	1,081,358.80	6.90%
Purse Fund					
Purses					
Thoroughbred	1,095,083.67	1,109,797.01	-1.33%	1,092,107.43	0.27%
Quarterhorse	947,465.26	960,077.59	-1.31%	937,059.68	1.11%
Paint & Appaloosa	120,093.77	121,725.89	-1.34%	116,065.79	3.47%
Breeding Development Fund	•	,		•	
Special Account					
Thoroughbred	227,983.27	231,250.97	-1.41%	186,583.63	22.19%
Quarterhorse	243,295.00	246,865.57	-1.45%	213,762.27	13.82%
Paint & Appaloosa	12,212.93	12,378.91	-1.34%	11,803.31	3.47%
<u>Administration</u>					
Thoroughbred	13,569.92	13,754.34	-1.34%	13,114.78	3.47%
Quarterhorse	12,212.93	12,378.91	-1.34%	11,803.31	3.47%
Paint & Appaloosa	1,356.99	1,375.44	-1.34%	1,311.47	3.47%
<u>Benevolence</u>					
Thoroughbred	6,784.96	6,877.17	-1.34%	6,557.39	3.47%
Quarterhorse	6,106.46	6,189.45	-1.34%	5,901.65	3.47%
Paint & Appaloosa	678.50	687.73	-1.34%	655.73	3.47%
<u>Promotions</u>					
Thoroughbred	13,569.92	13,754.34	-1.34%	13,114.78	3.47%
Quarterhorse	12,212.93	12,378.91	-1.34%	11,803.31	3.47%
Paint & Appaloosa	1,356.99	1,375.44	-1.34%	1,311.47	3.47%
Licensee	\$5,308,374.61	\$5,704,715.04	-6.95%	\$5,191,801.37	2.25%



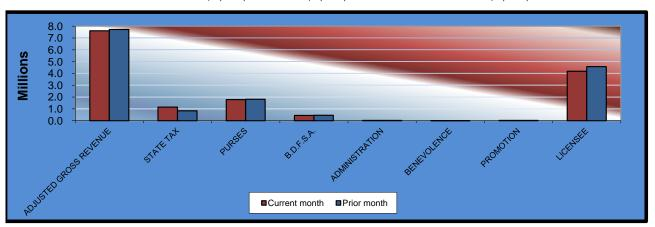
	<u>TOTAL</u>	WILL ROGERS DOWNS	REMINGTON PARK
Gaming Days This Year	304	152	152
Opening Date		12/09/05	11/21/05
Adjusted Gross Revenue	<u>\$47,854,218.91</u>	\$9,089,210.0 <u>6</u>	\$38,765,008.85
State Tax			
Higher Education Trust Fund	626,840.67	109,070.51	517,770.16
Education Reform	4,596,831.63	799,850.47	3,796,981.16
Purse Fund			
<u>Purses</u>			
Thoroughbred	5,677,874.46	988,451.59	4,689,422.87
Quarterhorse	4,896,085.33	904,944.46	3,991,140.87
Paint & Appaloosa	615,154.88	100,549.38	514,605.50
Breeding Development Fund			
Special Account			
Thoroughbred	1,099,255.55	119,295.89	979,959.66
Quarterhorse	1,203,331.66	92,028.26	1,111,303.40
Paint & Appaloosa	62,558.12	10,225.36	52,332.76
Administration			
Thoroughbred	69,509.03	11,361.51	58,147.52
Quarterhorse	62,558.12	10,225.36	52,332.76
Paint & Appaloosa	6,950.94	1,136.17	5,814.77
Benevolence			
Thoroughbred	34,754.51	5,680.76	29,073.75
Quarterhorse	31,279.06	5,112.68	26,166.38
Paint & Appaloosa	3,475.47	568.09	2,907.38
<u>Promotions</u>	00 500 00	44.004.54	50 4 47 50
Thoroughbred	69,509.03	11,361.51	58,147.52
Quarterhorse	62,558.12	10,225.36	52,332.76
Paint & Appaloosa	6,950.94	1,136.17	5,814.77
Licensee	\$28,728,741.39	\$5,907,986.53	\$22,820,754.86

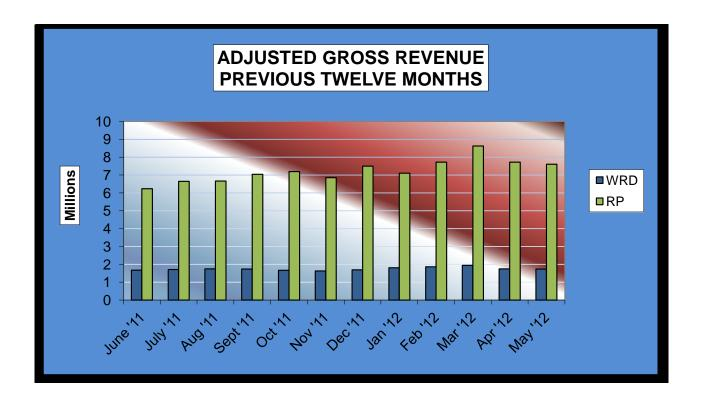


Will Rogers Downs	CURRENT MONTH 31	PRIOR MONTH 30	% <u>CHANGE</u> 3.33%	May <u>2011</u> 30	% CHANGE 3.33%
Gaming Days Opening Date	12/09/05	30	3.33%	30	3.33%
Adjusted Gross Revenue	\$ 1,736,025.35	\$1,741,560.02	-0.32%	\$1,802,325.00	-3.68%
State Tax					
Higher Education Trust Fund	20,832.30	20,898.71	-0.32%	21,627.90	-3.68%
Education Reform	152,770.23	153,257.27	-0.32%	158,604.60	-3.68%
Purse Fund					
Purses					
Thoroughbred	188,792.76	189,394.65	-0.32%	196,002.84	-3.68%
Quarterhorse	172,843.02	173,394.06	-0.32%	179,443.98	-3.68%
Paint & Appaloosa	19,204.78	19,266.00	-0.32%	19,938.21	-3.68%
Breeding Development Fund					
Special Account	22 705 22	22,857.98	-0.32%	23,655.52	-3.68%
Thoroughbred Quarterhorse	22,785.33 17,577.26	17,633.30	-0.32% -0.32%	18,248.54	-3.68%
Paint & Appaloosa	1,953.03	1,959.26	-0.32%	2,027.62	-3.68%
Administration	1,955.05	1,939.20	-0.32%	2,021.02	-3.00%
Thoroughbred	2,170.03	2,176.95	-0.32%	2,252.91	-3.68%
Quarterhorse	1,953.03	1,959.26	-0.32%	2,027.62	-3.68%
Paint & Appaloosa	217.00	217.70	-0.32%	225.29	-3.68%
Benevolence	217.00	217.70	0.0270	220.20	0.0070
Thoroughbred	1,085.02	1,088.48	-0.32%	1,126.45	-3.68%
Quarterhorse	976.51	979.63	-0.32%	1,013.81	-3.68%
Paint & Appaloosa	108.51	108.85	-0.31%	112.64	-3.67%
Promotions					
Thoroughbred	2,170.03	2,176.95	-0.32%	2,252.91	-3.68%
Quarterhorse	1,953.03	1,959.26	-0.32%	2,027.62	-3.68%
Paint & Appaloosa	217.00	217.70	-0.32%	225.29	-3.68%
Licensee	\$ 1,128,416.48	\$1,132,014.01	-0.32%	\$1,171,511.25	-3.68%



Remington Park	CURRENT	PRIOR	% CHANGE	May	% CHANGE
Gaming Days Opening Date	MONTH 31 11/21/05	<u>MONTH</u> 30	3.33%	2011 31	0.00%
Adjusted Gross Revenue	\$7,599,923.87	\$7,718,258.80	-1.53%	\$7,241,249.19	4.95%
State Tax					
Higher Education Trust Fund	136,798.63	99,609.62	37.33%	125,830.12	8.72%
Education Reform	1,003,189.95	730,470.51	37.33%	922,754.20	8.72%
Purse Fund					
<u>Purses</u>					
Thoroughbred	906,290.91	920,402.36	-1.53%	896,104.59	1.14%
Quarterhorse	774,622.24	786,683.53	-1.53%	757,615.70	2.24%
Paint & Appaloosa	100,888.99	102,459.89	-1.53%	96,127.58	4.95%
Breeding Development Fund					
Special Account					
Thoroughbred	205,197.94	208,392.99	-1.53%	162,928.11	25.94%
Quarterhorse	225,717.74	229,232.27	-1.53%	195,513.73	15.45%
Paint & Appaloosa	10,259.90	10,419.65	-1.53%	9,775.69	4.95%
<u>Administration</u>					
Thoroughbred	11,399.89	11,577.39	-1.53%	10,861.87	4.95%
Quarterhorse	10,259.90	10,419.65	-1.53%	9,775.69	4.95%
Paint & Appaloosa	1,139.99	1,157.74	-1.53%	1,086.18	4.95%
<u>Benevolence</u>					
Thoroughbred	5,699.94	5,788.69	-1.53%	5,430.94	4.95%
Quarterhorse	5,129.95	5,209.82	-1.53%	4,887.84	4.95%
Paint & Appaloosa	569.99	578.88	-1.54%	543.09	4.95%
<u>Promotions</u>					
Thoroughbred	11,399.89	11,577.39	-1.53%	10,861.87	4.95%
Quarterhorse	10,259.90	10,419.65	-1.53%	9,775.69	4.95%
Paint & Appaloosa	1,139.99	1,157.74	-1.53%	1,086.18	4.95%
Licensee	\$4,179,958.13	\$4,572,701.03	-8.59%	\$4,020,290.12	3.97%







OFFICE OF THE STATE AUDITOR AND INSPECTOR 2300 N. LINCOLN BOULEVARD, ROOM 100 OKLAHOMA CITY, OK 73105-4896

WWW.SAI.OK.GOV